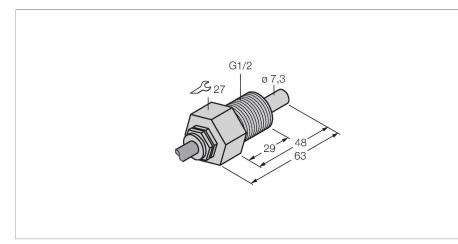


FCS-GL1/2A4-NA/D100/D455 Flow Monitoring – Immersion Sensor without Integrated Processor



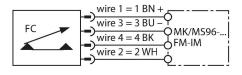
Technical data

ID	6870400
Туре	FCS-GL1/2A4-NA/D100/D455
Special version	D455 corresponds to: Cable: SABIX CA 280 FRNC X ; max. 125 °C; complies with fire protection re- quirements R15 (EL1A) in accordance with DIN EN 45545-2 for hazard levels HL1–3 (relevant for rail vehicles). In addi- tion, a 3 mm seal for better alignment.
Mounting conditions	Immersion sensor
Water Operating Range	1150 cm/s
Oil Operating Range	3300 cm/s
Stand-by time	typ. 8 s (215 s)
Switch-on time	typ. 2 s (113 s)
Switch-off time	typ. 2 s (115 s)
Temperature jump, response time	max. 12 s
Temperature gradient	≤ 250 K/min
Medium temperature	10+120 °C
Ambient temperature	-20+80 °C
Electrical data	
Protection class	IP68
Mechanical data	
Design	Immersion
Housing material	Stainless steel, 1.4571 (AISI 316Ti)
Sensor material	Stainless steel, 1.4571 (AISI 316Ti)
Max. tightening torque of housing nut	30 Nm
Electrical connection	Cable
Cable length	2 m
<u> </u>	

Features

- Sensor for liquid media
- Calorimetric functionality
- Adjustment via signal processor
- Status indicated via LED chain on signal processor
- Temperature range: +10...+120 °C (up to +135 °C for a short period)
- SABIX® cable black with numbered cores according to EN 45545-2 edition 2013
- Cable device
- 4-wire connection to the processor

Wiring diagram



Functional principle

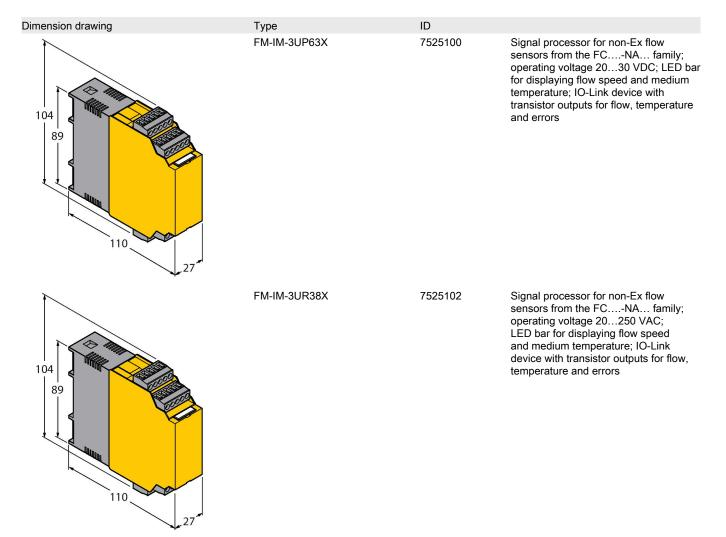
Our insertion - flow sensors operate on the principle of thermodynamics. The measuring probe is heated by several °C as against the flow medium. When fluid moves along the probe, the heat generated in the probe is dissipated. The resulting temperature is measured and compared to the medium temperature. The flow status of every medium can be derived from the evaluated temperature difference. Thus TURCK's wear-free flow sensors reliably monitor the flow of gaseous and liquid media.



Technical data

Cable Jacket Material	SABIX®
Core cross-section	4 x 1 mm ²
Pressure resistance	100 bar
Process connection	G 1/2" long version
Included in delivery	Seal 2 mm, seal 3 mm

Accessories





Dimension drawing Type ID Image: With the second secon

110

2