I (3)



Manual Call Point IP67

Salwico MCP-C WP (GB)

Part no. 5200014-01A

G001766

System: Salwico Cargo, Salwico Cruise, Salwico Workboat, Salwico Yacht, Salwico RoPax, CS4000, ServoFighter, C300, C303, C308, C316

General Description

The MCP-C is a manual call point for outdoor environment and is designed for the Salwico conventional fire alarm systems.

The selected material PC/ABS and the encapsulation, with ingress protection IP67, makes it very suitable for harsh environment.

Pressing the glass causing it to crack activates the fire alarm. A protective plastic coating on the glass prevents operator injury.

The call point can be tested with a special key included in the delivery.

Data

Nominal voltage	24 VDC
Working voltage	16-30 VD0
Supervising current	0 mA
Alarm current	~90 mA
Ingress protection	IP67

Temperature range -25°C to +70°C

Ambient humidity 0 to 95% RH

Material PC/ABS

Colour Red

Weight 240 g

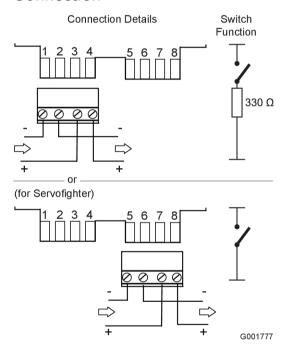
Cable dimension Ø6-14 mm

Certified according to

O 0832

Spare glasses (10pcs.) Part no. 5200075-00A

Connection





NOTE!

After the last section unit, add an **End of line** resistor between terminals 2 and 4 or 6 and 8 (for servofighter) according to system specification.

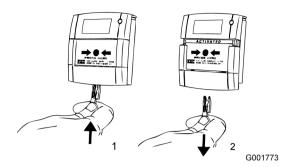
The specifications described herein are subject to change without notice.

Data sheet no. 5200014-01A MCP-C WP.12 I.ME

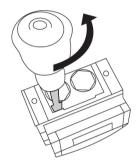


DATA SHEET 2(3)

Test



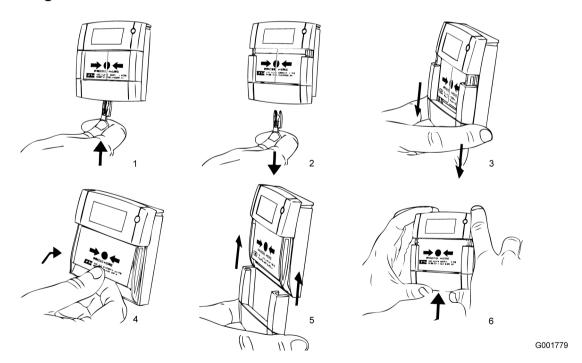
Cover removal



G003072

Remove the four cover fixing screws. Place the edge of a large flat bladed screwdriver into the slot between the cover and back box, as shown in picture, and gently twist until the latches are disengaged. Pull cover away from the back box.

Change Glass



3(3) DATA SHEET

Dimensions (mm)

